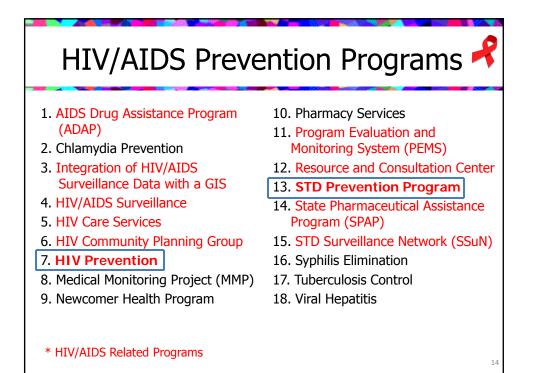
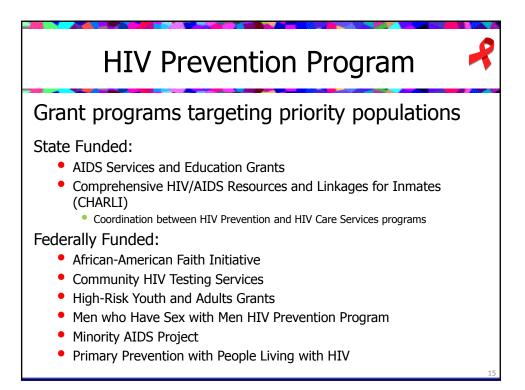


			Amount of				
	FY 2008	FY 2011	Decrease	% Decrease			
Division of Disease Prevention HIV Budget:							
	\$4,894,689	\$4,316,096	-\$578,593	-11.8%			
Direct General Assembly Appropriations (Pass-through):							
	\$681,262	\$553,689	-\$127,573	-18.7%			
Totals	\$5,575,951	\$4,869,785	-\$706,166	-12.3%			
		,00 <i>5,1</i> 05	Ŷ700,100	12.3/0			

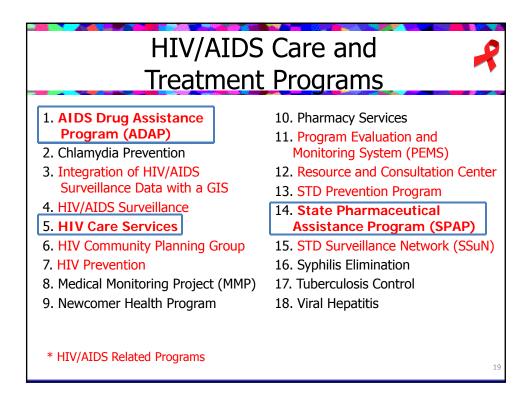


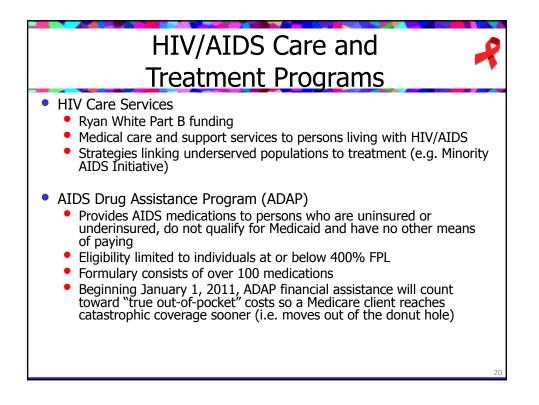


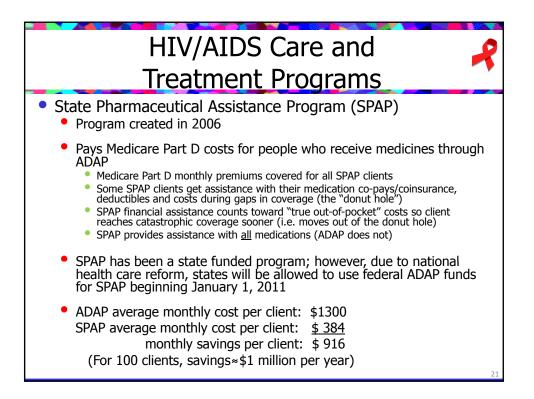
HIV Prevention Program: Interventions and Strategies							
D E B I Interventions	Choosing Life: Empowerment! Action! Results! Community Promise d-Up: Defend Yourself! Healthy Relationships Focus on Youth Mpowerment Popular Opinion Leader RESPECT Sisters Informing, Healing, Living & Empowering Sisters Informing Sisters on Topics about AIDS Street Smart Video Opportunity for Innovative Condom Educ. & Safer Sex	ther HERR Best Evid terventions Intervent	Personalized Cognitive Risk-Reduction Counseling				
Other	Women Involved in Life Learning from Other Women Health Communication Public Information Social Marketing	Other Health Strategies	Comprehensive Risk Counseling & Services Counseling, Testing & Referral Partner Services				

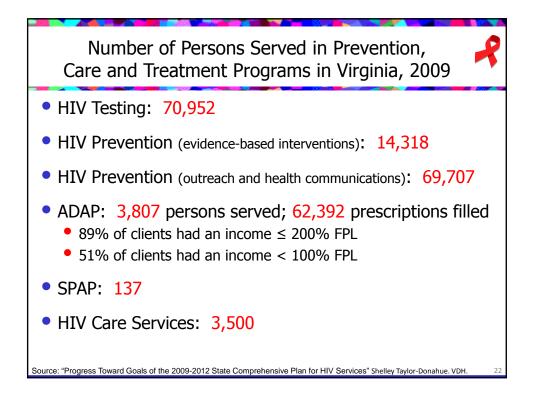


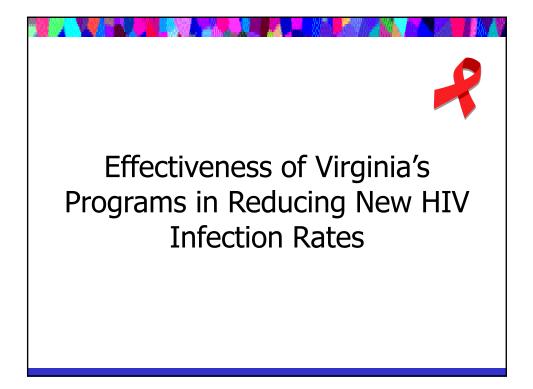
HIV Prevention Program: Participating Agencies					
ACCESS	Norfolk				
AIDS/HIV Services Group	Valley and Central Regions				
Better World Advertising	National				
Council of Community Services	West Central Region				
Faith Community Baptist Church	Richmond				
Fredericksburg HIV/AIDS Support Services	Northern Region & Orange				
Fan Free Clinic	Central Region				
Health & Home Support Services	Statewide				
International Black Women's Congress	Norfolk				
K.I. Services	Northern Virginia				
Minority Health Consortium	Richmond, Petersburg				
Northern Virginia AIDS Ministry	Northern Virginia				
Tidewater AIDS Community Taskforce	Norfolk				
Virginia Commonwealth University	Richmond				
The Way of the Cross	Louisa, Fluvanna				

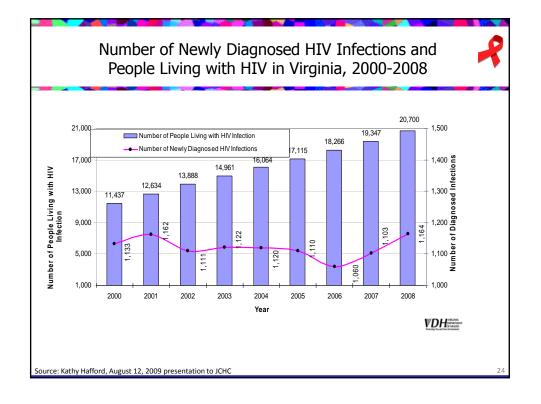


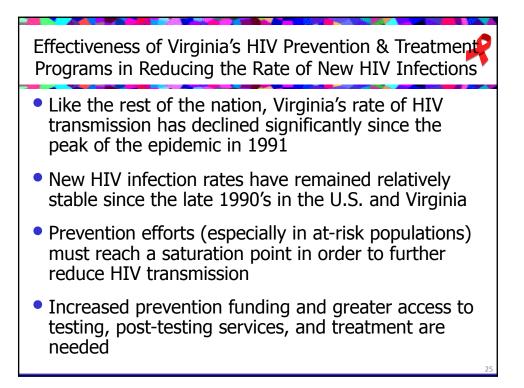


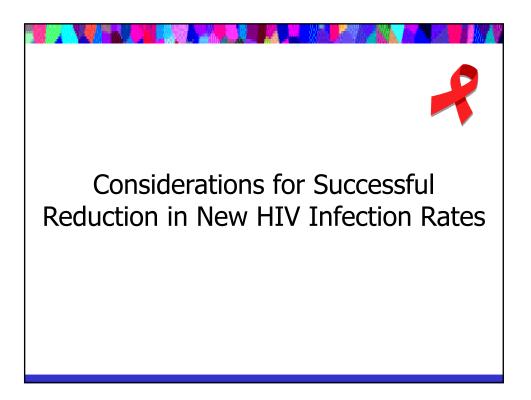


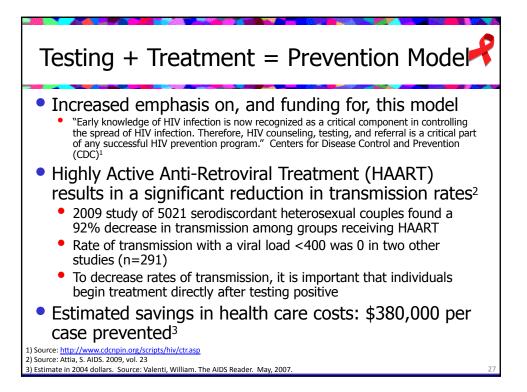


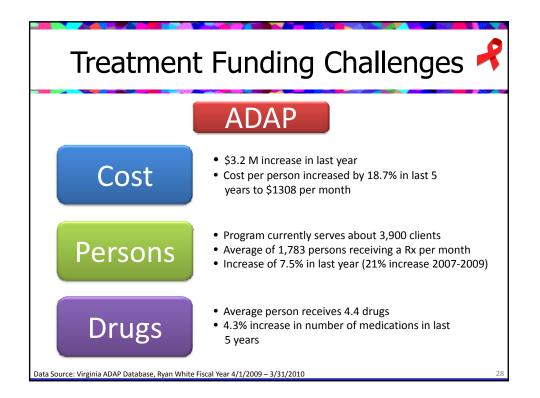


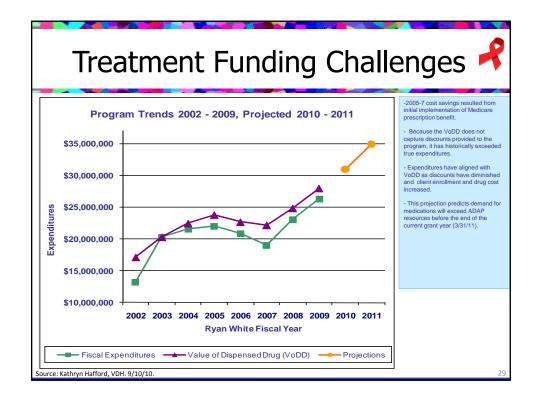




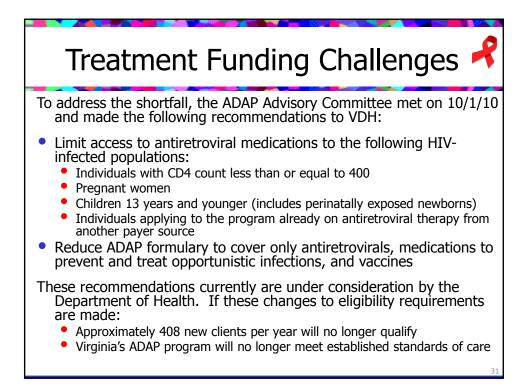


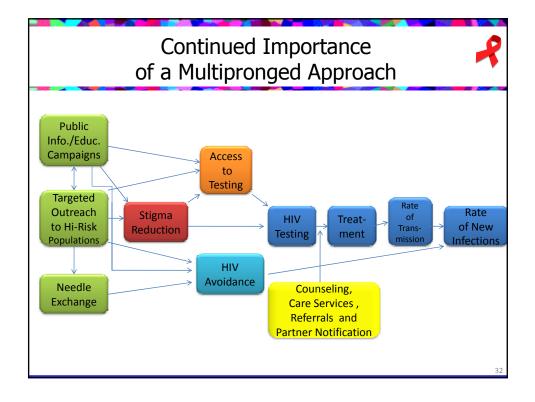


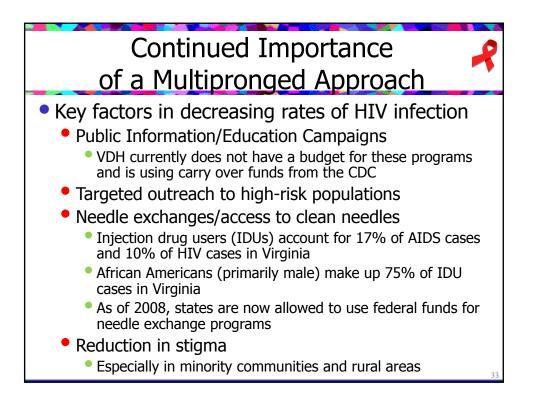


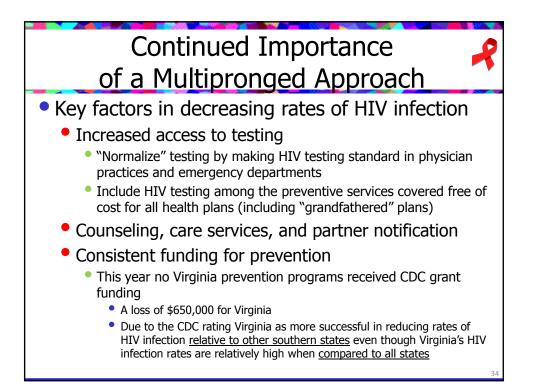


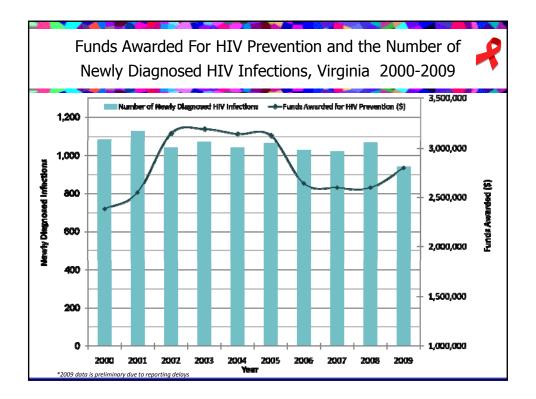
Treatment Funding Challenges 名								
• ADAP								
		SFY 2011	SFY 2012	SFY 2013				
	Annual Medication Costs	\$30 M	\$35 M	\$40.6 M				
	Budget Shortfall	\$2.267*	\$14.6 M**	\$20.2 M**				
	Estimated PPACA Savings		\$2 M	\$2.5M				
	Total Budget Shortfall	\$2.267*	\$12.6 M**	\$17.7 M**				
 Projections based on current trends of level funding, increased enrollment, and current eligibility requirements. *Actual shortfall = \$6.9 M; Received \$4.68 M in one-time only funding assistance. **Estimated shortfall. Shortfalls would be larger, but include \$1-1.4 M in redirected funds from HIV Services budget (This will result in a 15%-20% decrease in HIV services). SPAP 								
 FY 2010 budget was reduced from \$285,000 to \$200,000 Displaced 63 Medicare patients to ADAP, resulting in an increased cost of \$360,000 for Virginia Source: Communications with VDH staff. 								

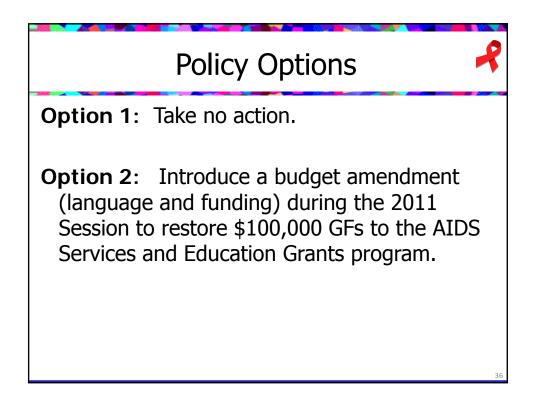


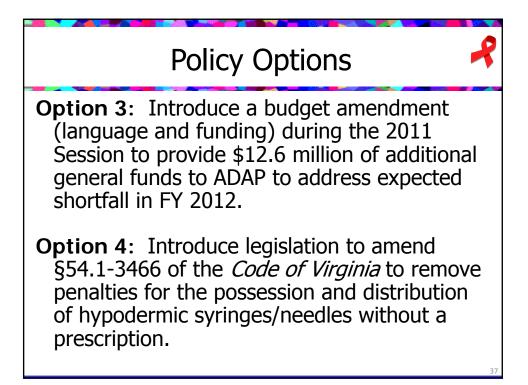


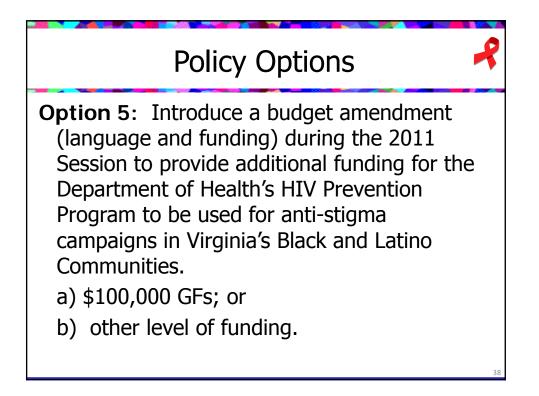


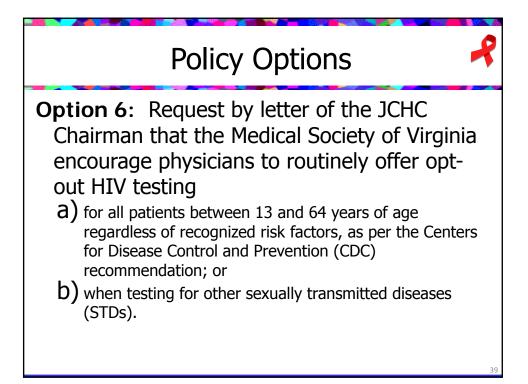


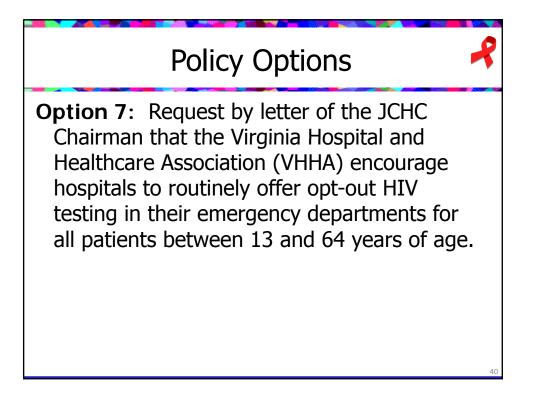












Policy Options

Option 8: Request by letter of the JCHC Chairman that the Virginia Association of Health Plans (VAHP) encourage all health plans (including grandfathered/exempt plans) to include HIV testing among the preventive services covered free of cost (as part of the new federal health care reform preventive care provision).

