Analysis of Health Workforce Pipelines

Physicians, Psychiatrists, Dentists, Clinical Psychologists and Pharmacists

Joint Commission on Health Care October 23, 2008 Stephen W. Bowman Senior Staff Attorney/Methodologist

Agenda

- Study Background
- Health Profession Pipelines
 - Physicians
 - Psychiatrists
 - Dentists
 - Clinical Psychologists
 - Pharmacists
- Year Two Activities
- Policy Options

Study Background



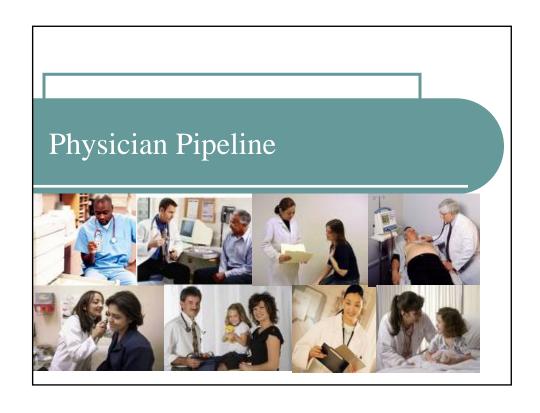
A Workforce Analysis for Multiple Health Professions Allows for Better Assessments and Prioritizations

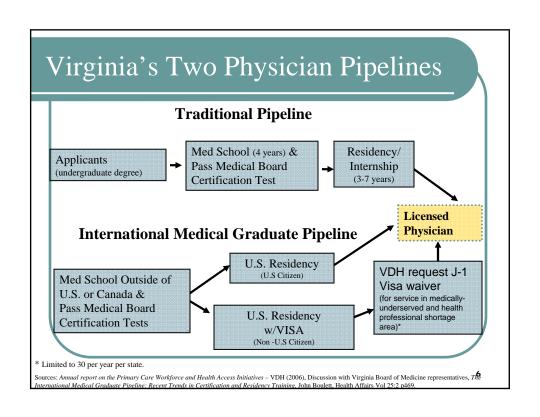
Past studies have addressed individual health professions

Past Studies which in part Addressed Virginia Health Workforce Shortages

- Child Psychiatrists JLARC 2007
- Dental Care Shortage Areas—VDH Annually
- Dentists JCHC 2000
- Geriatricians JCHC 2006
- Mental Health Shortage Areas VDH Annually
- Nurses SCHEV 2004
- Obstetricians/gynecologists JCHC 2004
- Pharmacists JCHC 2001
- Primary Care Physicians
 JCHC 2000 & 2001
- Primary Care Shortage Areas- VDH Annually
- Psychiatrists JLARC 2007

Comparisons of training requirements, duration of education, state funding, supply and demand for the different health profession areas provide the best insights for decision-making.





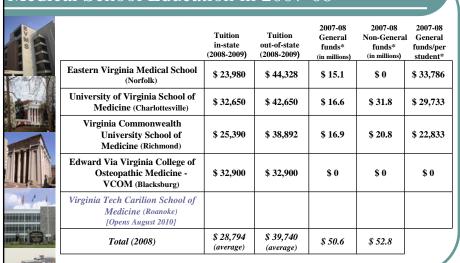
2,425 Students Are Currently Enrolled in Virginia Medical Schools

| | | Total Enrollment (2008) | 2008 entering class-size | % in-state 2008 entering class | 2012 entering class-size (Estimated) | 2008 Graduates |
|-------|---|-------------------------------|--------------------------------|---|--|-------------------|
| | Eastern Virginia Medical School (Norfolk) | 445 | 115 | 64% | 135 | 107 |
| | University of Virginia School of Medicine (Charlottesville) | 559 | 145 | 54% | 160 | 130 |
| | Virginia Commonwealth University School of Medicine (Richmond) | 741 | 192 | 58% | 192 | 181 |
| | Edward Via Virginia College of Osteopathic Medicine - VCOM (Blacksburg) | 680 | 191 | 30% | 191 | 139 |
| | Virginia Tech Carilion School of Medicine (Roanoke) [Opens August 2010] | 200 (Expected) | 40 (Expected) | | | |
| | Total (2008) | 2,425 | 643 | 50% | 678 | 557 |
| A. W. | | | | | | |

Sources: JCHC email correspondence with each institution and SCHEV. Va. Medical School Takes Shape, Smith and Hardy, Richmond Times Dispatch, January 3, 2007 wSLS video report, McNew, May 22, 2008 http://www.wsls.com/sls/news/local/article/roanoke_medical_school_has_a_name/11444/

7

\$50.6 Million General Funds Were Spent Toward Medical School Education in 2007-08

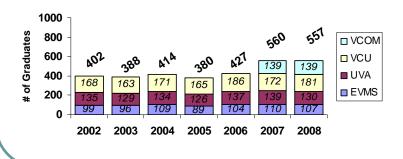


 * Totals do not include Family Practice Program (residencies) and Area Health Center funding

Sources: ICHC email correspondence with each institution and SCHEV. Va. Medical School Takes Shape, Smith and Hardy, Richmond Times Dispatch, January 3, 2007 & WSLS video report, McNew, May 22, 2008 http://www.wsls.com/sls/news/local/article/roanoke_medical_school_has_a_name/11444/

557 Graduated from Virginia's Medical Schools in 2008

Virginia Medical Graduates 2002-2008



Sources: American Association of Medical Schools and email correspondence with institutions

9

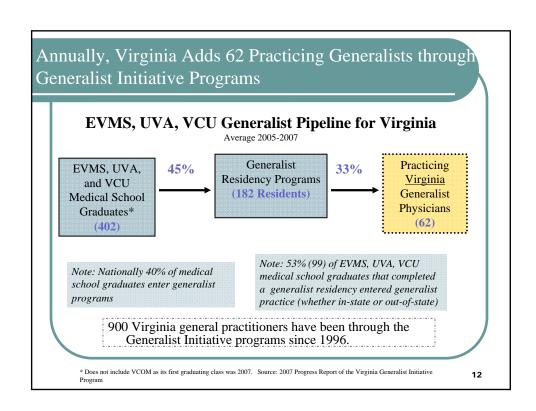
Most Virginia Physicians Were Not Trained in the Commonwealth

- 25% of Virginia physicians were trained in the Commonwealth
 - Virginia educates the national average of medical students per population (~25 per 100,000 population)
- 36% of Virginia's medical school graduates practice in Virginia
 - Nationally 30% of active physicians attended an in-state medical school

Sources: Email correspondence with institutions and Physician Supply and Requirements in Virginia, 2010 and 2015, Mick, Nayar, and Caretta, July 2007

Virginia Generalist Initiative (VGI)

- Generalist Specialties:
 - Family Practice
 - Internal Medicine
 - Pediatrics
- Situation: In 1994, the number of new generalist physicians were declining
- Result: The Virginia Generalist Initiative was created to enhance generalist education in Virginia to increase the number of generalist physicians entering the field.
 - EVMS, UVA, and VCU participated



50% of Offered Residency Slots Are for Generalist Positions

| Virginia Residencies - National Residency Match Program | # of Offered Positions | # of Positions Filled | % Filled |
|--|---------------------------|--------------------------|----------|
| Total Open Virginia Residency Positions (2008) | 460 | 428 | 93% |
| Internal Medicine | 101 | 94 | 93% |
| Family Medicine | 65 | 56 | 86% |
| Pediatrics | 53 | 53 | 100% |
| Internal Medicine/Family | 3 | 3 | 100% |
| Internal Medicine/Pediatrics | 6 | 1 | 17% |
| Surgery-General | 51 | 40 | 78% |
| Emergency Medicine | 28 | 28 | 100% |
| Psychiatry | 24 | 24 | 100% |

Green Highlight denotes Generalist Residencies

Source: Results and Data, 2008 Main Residency Match, Nation Resident Matching Program, April 2008

13

Only Generalist and General Surgery Residencies Were Not 100% Filled

| Virginia Residencies - National Residency Match Program | # of Positions Offered | # of Positions Filled | % Filled |
|--|---------------------------|-----------------------------|----------|
| Radiology-Diagnostic | 23 | 23 | 100% |
| Anesthesiology | 22 | 22 | 100% |
| Obstetrics and Gynecology | 20 | 20 | 100% |
| Neurology | 12 | 12 | 100% |
| Physical Medicine and Rehabilitation | 12 | 12 | 100% |
| Orthopedic Surgery | 10 | 10 | 100% |
| Pathology-Anatomic and Clinical | 10 | 10 | 100% |
| Otolaryngology | 8 | 8 | 100% |
| Dermatology | 6 | 6 | 100% |
| Radiation Oncology | 4 | 4 | 100% |
| Plastic Surgery | 2 | 2 | 100% |

Source: Results and Data, 2008 Main Residency Match, Nation Resident Matching Program, April 2008

Virginia Has 36 First-Year Psychiatry Residents

Virginia Psychiatry Residents

(4 year duration)

| | Residents | Residents |
|--------------------------------------|-----------|-----------|
| UVA (Charlottesville) | 10 | 40 |
| VCU (Richmond) | 9 | 38 |
| Carilion Clinic (Roanoke) | 9 | 32 |
| Naval Medical Center (Portsmouth) | 4 | 20 |
| EVMS (Norfolk) | 4 | 15 |
| Virginia Residents | 36* | 145 |

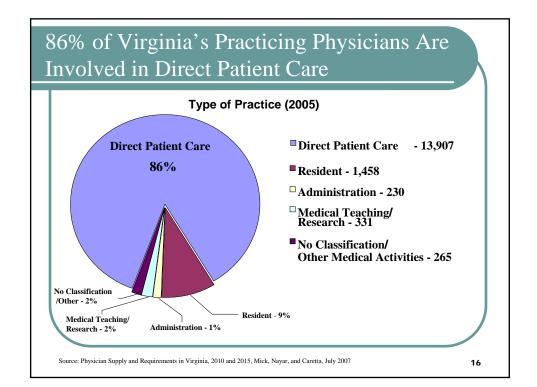
1st Year

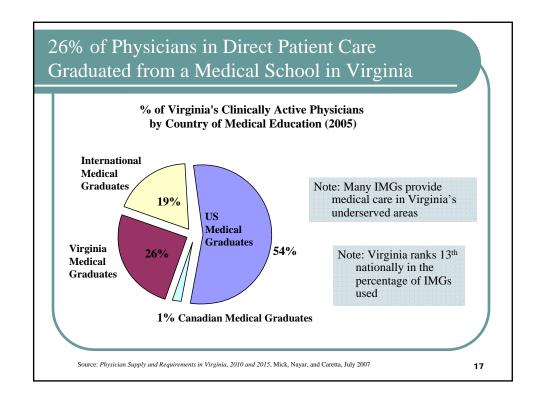
*Total Virginia 1st Year Residents (36) are greater than slide 11 2008 Psychiatry residency slots because residency programs can accept certain individuals outside the residency match.

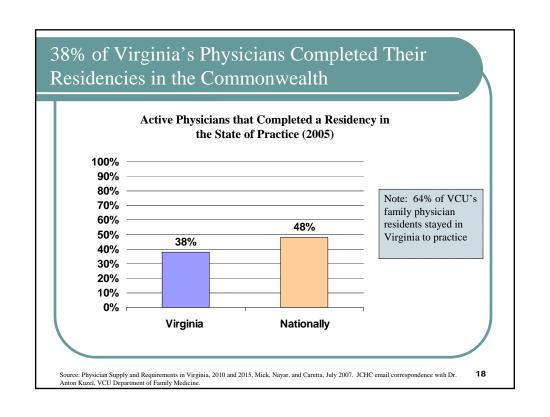
Sources: JCHC email correspondence with each institution's psychiatry residency coordinator.

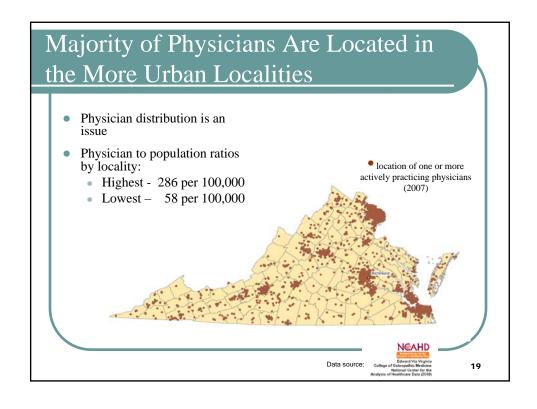
15

Total









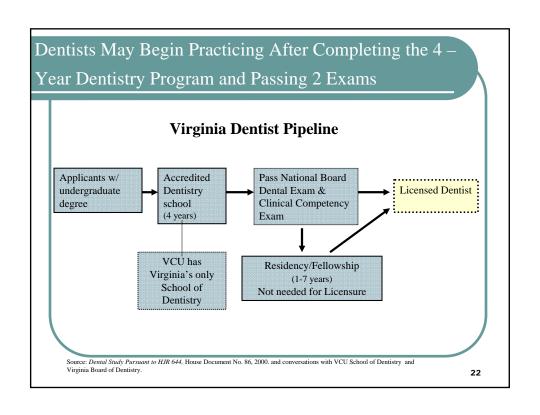
More Physicians Will Be Needed in the Coming Years as Virginians Age

- Between 2000 and 2020 Virginia is expected to have
 - 17% general population growth
 - 65% growth in population over 65 years of age
 - 53% growth for the United States


Policy Option Note: Virginia's Board of Medicine has not saved an annual archive of its Doctor's Profile Database to allow for adequate physician projections

Source: Physician Supply and Requirements in Virginia, 2010 and 2015, Mick, Nayar, and Caretta, July 2007





Virginia Commonwealth University School of Dentistry



Location: Richmond

- Enrollment (2008 09)
 - 374 students
 - 1st year class 90
 - In-state 61%
 - Expected 2012 1st year class - 100
- Tuition (2007- 08)
 - In-state \$17,518
 - Out-of-state \$36,659
- State Funding
 - General funds \$6.6 million
 - Non-general funds \$7.9 million
 - \$38,970 Total state funds/student

Source: JCHC email correspondence with Institution and SCHEV

23

4,995 Dentists Practice in Virginia

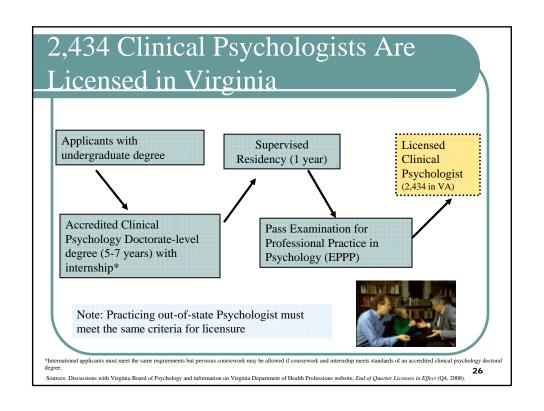
- 4,995 dentists in Virginia
 - 80% are general dentists
 - 5% are orthodontists
- 43% of practicing Virginia dentists did not train at VCU
- 67% of VCU graduates stay in-state
 - 67% national in-state average




Sources: Number of Dentists by Specialty Field 2007, Statehealthfacts.org, http://www.statehealthfacts.org/comparemaptable.jsp?ind=442&cat=8 & In-State

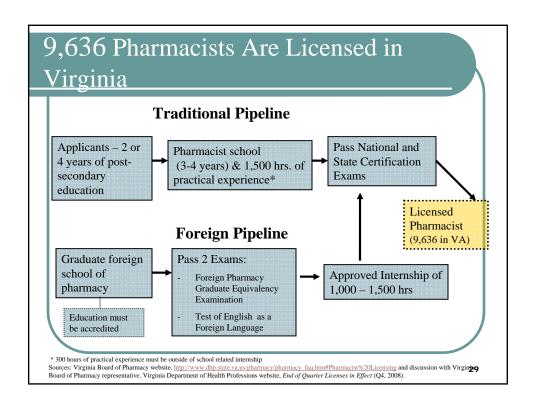
Graduate Retention for U.S. Dental Schools, Lin, Rowland, and Field, Journal of Dental Education, Vol. 70:12, 1320-1327.

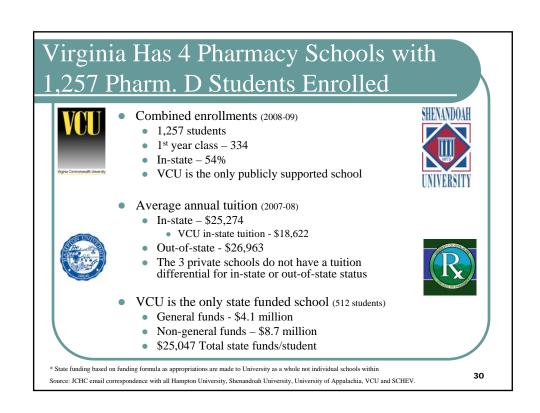












Year Two Activities

- Study workforce issues including:
 - Current supply and demand by region
 - Health care professional trends regarding:
 - Current effects on supply and demand of services
 - Future supply and demand of services
 - Identifying strategies to meet Virginia's future health care needs

Edward Via Virginia College of Osteopathic Medicine's (VCOM) National Center for the Analysis of Healthcare Data has offered to conduct joint-research with JCHC regarding health care workforce issues

31

Policy Options

Policy Options

Option 1: Take no action.

Option 2: Request by letter of the Chairman that the Virginia Board of Medicine save an electronic archive copy of the Doctor's Profile Database annually.

Option 3: JCHC staff conduct joint research with VCOM's National Center for the Analysis of Healthcare Data regarding JCHC health workforce pipeline study and report to JCHC by November 2009.